



# plagground malerials

At Superior, we only use quality playground materials. Our playgrounds are proudly made in the USA and are built to last. Whether you are purchasing a climber or a full structure, we guarantee fun for years to come.



### We offer the look and feel of wood without the unwanted maintenance.

Our recycled posts and decks look just like wood without the unwanted maintenance. These reinforced posts and decks are vandal resistant, protected from rotting or splitting, and have UV additives to protect them from fading. Additionally, this material is resistant to termites, salt spray, and the elements.



### **Our rotationally-molded plastics** have anti-static inhibitors.

Our rotationally-molded plastics, such as those used for slides and tubes, are made of 3/8" thick low density polyethylene (LDPE). They are UV stabilized for reduced fading and also contain anti-static inhibitors.



### **Our Superdurable powder coat** leaves your structure protected.

Our steel components are primed at the welded areas and coated with 3-5 mils of Superdurable powder coat to protect your playground from fading and rust. Additional extra-protection coating options for regions, such as coastal, are available.



### **Our textured HDPE panels are** strong and UV stabilized.

Our 3/4" thick textured high density polyethylene is used for products such as our activity panels. With UV stabilization, we ensure your carefully selected color will remain bright and colorful for years to come. These panels are stain and graffiti resistant and will not splinter or crack.



### **Our modular shades** block harmful UV rays.

Our shade fabric blocks 91%-99% of harmful UV rays, depending upon the color you've chosen. Our fabric is also flame retardant, with some of our color choices being California Fire Marshal certified.



### We offer stainless steel hardware, so you won't worry about rust.

99% percent of the hardware we use is stainless steel. with less then 1% being corrosion-resistant coated steel. Our hardware is packaged individually and labeled, allowing for more efficient installation.







We make it easy to buy and bid all Superior products through organizations like:

HGAC Buy, NASPO ValuePoint, Buy Board

# Environment

Our mission is to help you play, relax, and live. We help communities create complete outdoor recreational environments that cultivate community, enrich lives, and allow people to focus on what matters most to them. Utilize all of our product lines in your next recreational space.

WHAT DO WE OFFER?

**PLAYGROUNDS** 

SHADE

**SHELTER** 

**SITE AMENITIES** 











MSRP Age Group Capacity Structure Use Zone Size Height 2-5 35 21' x 17' 34' x 29' \$24,103

**COMPLETE THIS LOOK:** Spin About (TFR08714XX), 5" Single Post Swing Frame (EFR0061XX), Two-Seat Retro Rocker (90018204XX)

Search "Loveland Sport YouTube channel to Playground" on Superior Recreational Products'







EFFICIENT Call Us Today. (855) 884-8387











	 Structure Size		Fall Height	ADA	MSRP	
5-12	 	38' x 33'			\$20.124	

**COMPLETE THIS LOOK:** 5" Single Post Swing Frame (EFR0061XX), Two-Seat Retro Rocker (90018204XX), Zig-Zag Balance Beam (90021016XX)

Search "Loveland Sport YouTube channel to

Playground" on Superior Recreational Products'





EFFICIENT Call Us Today. (855) 884-8387




















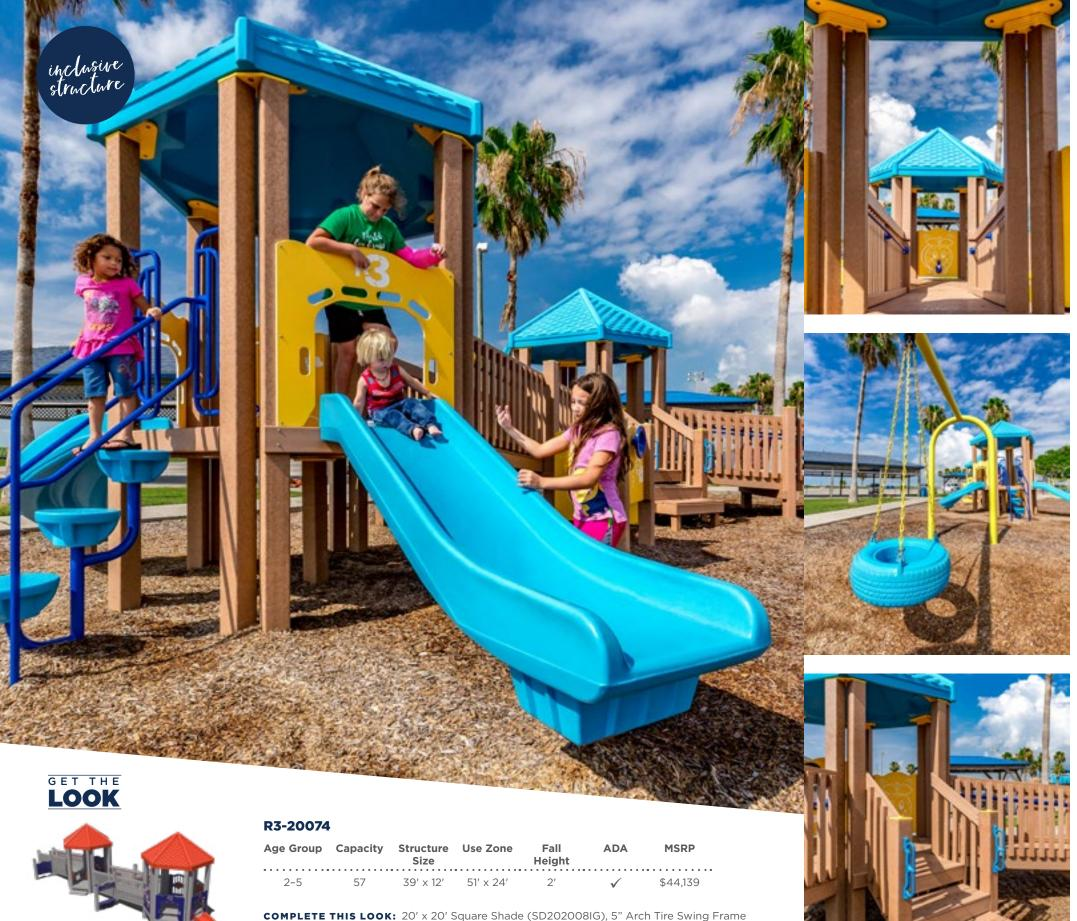






Search "Four Points Chu YouTube channel to ayground" on Superior Recreational Products'

12 | Recycled Playgrounds





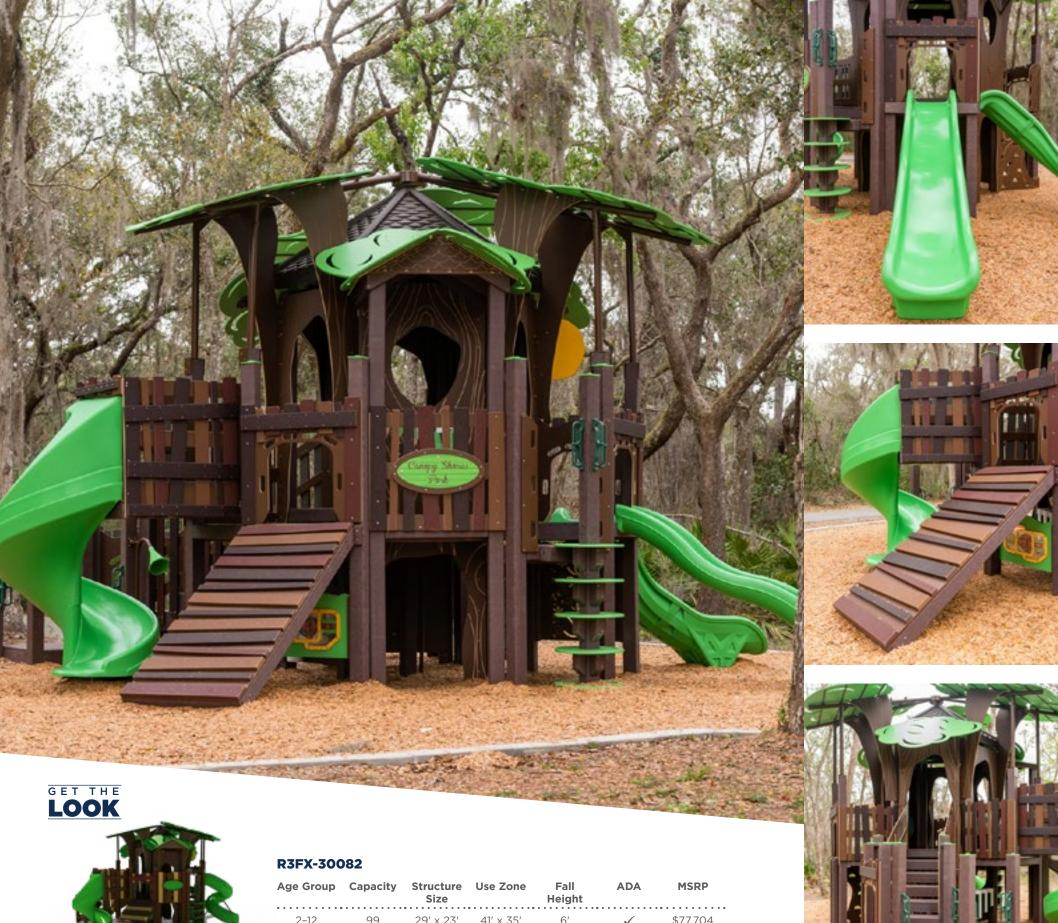




 $\begin{tabular}{ll} \textbf{COMPLETE THIS LOOK:} & 20' \times 20' \end{tabular} Square Shade (SD202008IG), 5" Arch Tire Swing Frame (90015991XX), Lily Pad Walk (90021100XX) \\ \end{tabular}$ 

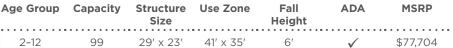





















# **Shrimp Boat: R3FX-30075**

Age Group	Capacity	Structure Size	Use Zone	Fall Height	Timber Count	ADA	MSRP
• • • • • • • • • • • • •	• • • • • • • • • • •	• • • • • • • • • • • • • • • • • • • •	• • • • • • • • • • • • • • • • • • • •		• • • • • • • • • • • • • • • • • • • •		• • • • • • • • • • • •
2-12	65	28' x 18'	42' x 30'	5′	29	N/A	\$39,106



### Pirate Ship: R3-10252

Fall Height Timber Count ADA Age Group Capacity Structure Size Use Zone





# Sea Side: R3FX-30037

Age Group	Capacity	Structure Size	Use Zone	Fall Height	Timber Count	ADA	MSRP
• • • • • • • • • • • •							• • • • • • • • • •
2-12	81	37' x 22'	50' x 35'	6′	43	$\checkmark$	\$77,851



### **Lifeguard Shack: R3-20025**

Age Group	Capacity	Structure Size	Use Zone	Fall Height	<b>Timber Count</b>	ADA	MSRP	
• • • • • • • • • • • •					• • • • • • • • • • • • • • • • • • • •			S
2-12	38	23' x 15'	34' x 27'	4'	25	$\checkmark$	\$24.915	Si









# Airliner: R3FX-30016

Age Group	Capacity	Structure Size	Use Zone	Fall Height	<b>Timber Count</b>	ADA	MSRP
	• • • • • • • • • •				• • • • • • • • • • • • • • • •		
2-12	48	24' x 21'	36' x 33'	5′	29	<b>√</b>	\$48.400



Age Group	Capacity	Structure Size	Use Zone	Fall Height	<b>Timber Count</b>	ADA	MSRP
• • • • • • • • • • •				• • • • • • • • • • • •		• • • • • •	• • • • • • • • • • •
5-12	120	49' x 36'	61' x 47'	6′	46	$\checkmark$	\$66,964



# Fire Department: R3FX-30085

Age Group	Capacity	Structure Size	Use Zone	Fall Height	Timber Count	ADA	MSRP
• • • • • • • • • • • •	• • • • • • • • • •	• • • • • • • • • • • • • • • • • • • •	• • • • • • • • • • • • •		• • • • • • • • • • • • • • •		
2-12	87	23' x 21'	35' x 31'	5′	28	$\checkmark$	\$66,725





### **Police: R3FX-30086**

Age Group	Capacity	Structure Size	Use Zone	Fall Height	Timber Count	ADA	MSRP
• • • • • • • • • • • •	• • • • • • • • • • • •	• • • • • • • • • • • • • • • • • • • •	• • • • • • • • • • • •	• • • • • • • • • • • • • • • • • • • •	• • • • • • • • • • • • • • • • • • • •	• • • • • • • •	• • • • • • • • • • • • • • • • • • • •
2-12	71	18' x 17'	30' x 28'	4′	25	$\checkmark$	\$33,772









# **Nature: R3FX-30055**

Age Group	Capacity	Structure Size	Use Zone	Fall Height	<b>Timber Count</b>	ADA	MSRP
	• • • • • • • • • •						
2-12	145	44' x 134'	57' x 46'	6′	42	$\checkmark$	\$114,512





# **Ranger Station: R3FX-30030**

-	Age Group	Capacity	Structure Size	Use Zone	Fall Height	Timber Count	ADA	MSRP
	• • • • • • • • • •					• • • • • • • • • • • • • • • • • • • •		
	2-5	58	23' x 15'	35' x 27'	4'	26	$\checkmark$	\$35.494



### **Barn with Silo: R3FX-30072**

Age Group	Capacity	Structure Size	Use Zone	Fall Height	Timber Count	ADA	MSRP	
• • • • • • • • • • • •	• • • • • • • • • •							
5-12	140	64' x 46'	73' x 59'	7′	62	$\checkmark$	\$101.736	









Fall Height Timber Count ADA MSRP Age Group Capacity Structure Size **Use Zone** ...... 5-12 45-50 33' x 22' 45' x 34' **√** \$27,559





R3-20447

Age Group	Capacity	Structure Size	Use Zone	Fall Height	Timber Count	ADA	MSRP
	• • • • • • • • • •				• • • • • • • • • • • • • • • •		
5-12	64-68	47' × 37'	59' x 49'	7′	45	<b>√</b>	\$51.004



Age Group	Capacity	Structure Size	Use Zone	Fall Height	<b>Timber Count</b>	ADA	MSRP
• • • • • • • • • • •	• • • • • • • • • •			• • • • • • • • • • • •			• • • • • • • • • • •
5-12	35-40	29' x 25'	41' x 37'	7′	35	$\checkmark$	\$30,015





Age Group Capacity Structure Size Use Zone Fall Height Timber Count ADA MSRP ..... 5-12 35-40 27' x 25' 39' x 37' \$25,261



R3-20229

Age Group Capacity Structure Size Use Zone Fall Height Timber Count ADA MSRP **√** \$25,942 5-12 36-40 27' x 23' 39' x 35'





### R3-20137-2

Age Group	Capacity	Structure Size	Use Zone	Fall Height	<b>Timber Count</b>	ADA	MSRP
5-12	35-40	30' x 22'	42' x 34'	7'	32	<b>√</b>	\$25.978



R3-20178
----------

		Structure Size	Use Zone		Timber Count		MSRP	SEE ME IN PERSON!
• • • • •	• • • • • • • • • • • •		• • • • • • • • • • • • • •	• • • • • • • • • • • • •	• • • • • • • • • • • • • • • •			Somersby Pointe
-12	34	39' x 31'	51' x 43'	7′	40	$\checkmark$	\$37,156	Brunswick, Georgia



Age Group	Capacity	Structure Size	Use Zone	Fall Height	Timber Count	ADA	MSRP
	• • • • • • • • • •			• • • • • • • • • • • •			
2-12	25-30	17' × 16'	29' x 28'	4'	25	1	\$14.379



Age Group	Capacity	Structure Size	Use Zone	Fall Height	<b>Timber Count</b>	ADA	MSRP
				• • • • • • • • • • • • •			
2-12	25-30	24' x 16'	36' x 28'	8′	27	$\checkmark$	\$16,082



# R3-10013

Age Group	Capacity	Structure Size	Use Zone	Fall Height	Timber Count	ADA	MSRP
• • • • • • • • • • • •	• • • • • • • • • •	• • • • • • • • • • • • • • • • • • • •			• • • • • • • • • • • • • • • •		
2-12	25-30	22' x 19'	34' x 31'	6'	26	./	\$22 794



Age Group	Capacity	Structure Size	Use Zone	Fall Height	<b>Timber Count</b>	ADA	MSRP
• • • • • • • • • • •	• • • • • • • • • •						
2-12	30	22' x 20'	34' x 32'	5′	26	$\checkmark$	\$16.282





Age Group	Capacity	Structure Size	Use Zone	Fall Height	<b>Timber Count</b>	ADA	MSRP
• • • • • • • • • • •	• • • • • • • • • •				• • • • • • • • • • • • • • • •		
2-12	30	29' x 22'	41' x 34'	6′	31	1	\$22.991



## R3-20185

Age Group	Capacity	Structure Size	Use Zone	Fall Height	<b>Timber Count</b>	ADA	MSRP
• • • • • • • • • • •	• • • • • • • • • •			• • • • • • • • • • • •	• • • • • • • • • • • • • • • •		• • • • • • • • • •
2-12	21	21' x 27'	33' x 39'	5′	31	<b>√</b>	\$19,938





Age Group	Capacity	Structure Size	Use Zone	Fall Height	Timber Count	ADA	MSRP	
		• • • • • • • • • • • • • • • • • • • •						
2-5	30-35	22' x 21'	34' x 33'	5′	26	$\checkmark$	\$14,082	Ce





Age Group	Capacity	Structure Size	Use Zone	Fall Height	<b>Timber Count</b>	ADA	MSRP
• • • • • • • • • • •	• • • • • • • • • •			• • • • • • • • • • • •	• • • • • • • • • • • • • • •		
2-5	20-25	12' x 15'	24' x 27'	3′	21	1	\$10.793



# R3-20179

Age Group	Capacity	Structure Size	Use Zone	Fall Height	Timber Count	ADA	MSRP
2_5	22	28' v 21'	10' × 33'	1'	30		\$20 ZQ2



# R3-10038

Age Group	Capacity	Structure Size	Use Zone	Fall Height	<b>Timber Count</b>	ADA	MSRP
	• • • • • • • • • •			• • • • • • • • • • • • •			
2-5	32-36	27' x 20'	39' x 32'	5′	30	N/A	\$19,200



Age Group	Capacity	Structure Size	Use Zone	Fall Height	<b>Timber Count</b>	ADA	MSRP
• • • • • • • • • • •	• • • • • • • • • • • •			• • • • • • • • • • • •	• • • • • • • • • • • • • • •		
2-5	25-30	22' x 14'	34' x 26'	4'	25	$\checkmark$	\$14.768









# R3-ARK

Age Group	Capacity	Structure Size	Use Zone	Fall Height	<b>Timber Count</b>	ADA	MSRP
• • • • • • • • • • • •							
6-23 Months	9-13	12' x 7'	24' x 20'	3′	19	$\checkmark$	\$10,648









# R3-20320

Age Group	Capacity	Structure Size	Use Zone	Fall Height	Timber Count	ADA	MSRP
• • • • • • • • • • • •	• • • • • • • • • •			• • • • • • • • • • • • •	• • • • • • • • • • • • • • • •		• • • • • • • •
6-23 Months	20	18' x 8'	30' x 20'	3'	21	$\checkmark$	\$15,135



# R3-20180

Age Group	Capacity	Structure Size	Use Zone	Fall Height	Timber Count	ADA	MSRP
					• • • • • • • • • • • • • • • •		
6-23 Months	21	18' v 4'	30' v 16'	71	20	/	¢17 190



## R3-20282-1

Age Group	Capacity	Structure Size	Use Zone	Fall Height	Timber Count	ADA	MSRP	
				• • • • • • • • • • • •	• • • • • • • • • • • • • • • • • • • •			
6-23 Months	5-10	9' x 9'	N/A	N/A	N/A	$\checkmark$	\$6.021	

# **Color Options**

### **Roto-Molded Plastic Colors**



### **HDPE Panel Colors**

### **Solid Core**





### **Powder Coat Metal Colors**

### Gloss



### **Matte Metallic**

	Feather Gray	•	Rubbed Bronze
•	Iron Gray		Starry Night

### **Recycled Decks & Posts**

Cedar Dark Brown* Gra	у*
-----------------------	----

\*May affect delivery lead time.

### **Shade Colors**



\*All colors are California Fire Marshal certified (highest standard for flame resistance) with the exception of River Gum Green and Turquoise.

# **Color Schemes**













# **Specifications & Limited Warranty**

### Hardware

Hardware is made from stainless steel or corrosion resistant coated steel with the exception of the selfdrilling/self-tapping screws and bolts. All hardware has passed an 100 hour salt test. Most hardware is tamper resistant. Conforms to ANSI/ASCE-8-90.

### **Rotationally-Molded Plastics**

Roto-molded plastics are 1st quality LDPE, have a 3/8" wall thickness, static inhibitors and 2,550 PSI tensile strength. Roto-molded plastics are UV stabilized and have a UV 8 rating as tested per ASTM G155 cycle guidelines. Roto-molded plastics adhere to the following ASTM codes: D1238, D4883, D3418, D790 Procedure B, D648, and D1693 Condition A (F50).

### **Poly Sheet**

Our recycled playgrounds feature 3/4" high density HDPE sheeting and are tested in accordance with ASTM D19287 procedure C. HDPE sheeting is textured with a matte finish, is UV stabilized, and has a UL 94 HB fire rating. HDPE sheeting is stain and graffiti resistant and will not delaminate, splinter, or crack. HDPE sheeting adheres to the following ASTM codes: D1505, D1238, D638 Type 4, D746, D790, and E831.

### **Superdurable Powder Coat**

Our Superdurable powder coat is applied with an electrostatic application, baked on at 400°, and is 3-5 mils thick. Our powder coat is lead free, high gloss or semi-gloss, and has a no peel/no flake finish. Our powder coat has good-to-excellent resistance to most solvents, oils, acids, and alkalis. Powder coating adheres to ASTM codes B-117, D-2247, and D-2794.

### Warrantv

- Lifetime warranty on posts
- 15-year warranty on decking
- 15-year limited warranty on rotationally-molded plastic components when included as part of a complete playground purchase
- 15-year limited warranty on all pipes, rungs, loops, and rails
- 15-year limited warranty on high density polyethylene (HDPE) plastic sheet
- 10-year warranty on shade fabric
- 1-year warranty on moving parts

Colors shown on this page are only representations of our colors. Please ask your representative to see color samples.







Dark Blue



S SUPERIOR

1050 Columbia Drive Carrollton, GA 30117

866.839.4785

srpplayground.com



















